SILICA A-1

APPENDIX A. ATSDR MINIMAL RISK LEVEL WORKSHEETS

MRLs are derived when reliable and sufficient data exist to identify the target organ(s) of effect or the most sensitive health effect(s) for a specific duration for a given route of exposure. An MRL is an estimate of the daily human exposure to a hazardous substance that is likely to be without appreciable risk of adverse noncancer health effects over a specified route and duration of exposure. MRLs are based on noncancer health effects only; cancer effects are not considered. These substance-specific estimates, which are intended to serve as screening levels, are used by ATSDR health assessors to identify contaminants and potential health effects that may be of concern at hazardous waste sites. It is important to note that MRLs are not intended to define clean-up or action levels.

MRLs are derived for hazardous substances using the NOAEL/uncertainty factor approach. They are below levels that might cause adverse health effects in the people most sensitive to such chemical-induced effects. MRLs are derived for acute (1–14 days), intermediate (15–364 days), and chronic (≥365 days) durations and for the oral and inhalation routes of exposure. Currently, MRLs for the dermal route of exposure are not derived because ATSDR has not yet identified a method suitable for this route of exposure. MRLs are generally based on the most sensitive substance-induced endpoint considered to be of relevance to humans. Serious health effects (such as irreparable damage to the liver or kidneys, or birth defects) are not used as a basis for establishing MRLs. Exposure to a level above the MRL does not mean that adverse health effects will occur.

MRLs are intended only to serve as a screening tool to help public health professionals decide where to look more closely. They may also be viewed as a mechanism to identify those hazardous waste sites that are not expected to cause adverse health effects. Most MRLs contain a degree of uncertainty because of the lack of precise toxicological information on the people who might be most sensitive (e.g., infants, elderly, nutritionally or immunologically compromised) to the effects of hazardous substances. ATSDR uses a conservative (i.e., protective) approach to address this uncertainty consistent with the public health principle of prevention. Although human data are preferred, MRLs often must be based on animal studies because relevant human studies are lacking. In the absence of evidence to the contrary, ATSDR assumes that humans are more sensitive to the effects of hazardous substance than animals and that certain persons may be particularly sensitive. Thus, the resulting MRL may be as much as 100-fold below levels that have been shown to be nontoxic in laboratory animals.

Proposed MRLs undergo a rigorous review process: Health Effects/MRL Workgroup reviews within the Division of Toxicology and Human Health Sciences, expert panel peer reviews, and agency-wide MRL Workgroup reviews, with participation from other federal agencies and comments from the public. They are subject to change as new information becomes available concomitant with updating the toxicological profiles. Thus, MRLs in the most recent toxicological profiles supersede previously published MRLs. For additional information regarding MRLs, please contact the Division of Toxicology and Human Health Sciences, Agency for Toxic Substances and Disease Registry, 1600 Clifton Road NE, Mailstop S102-1, Atlanta, Georgia 30329-4027.

Chemical Name: Crystalline silica (c-silica)

CAS Numbers: Various

Date: September 2019

Profile Status:FinalRoute:InhalationDuration:Acute

MRL Summary: There are insufficient data for derivation of an acute-duration inhalation MRL for c-silica.

Rationale for Not Deriving an MRL: No adverse effects or critical targets have been associated with acute-duration exposure to inhaled c-silica. Therefore, an acute-duration inhalation MRL for c-silica was not derived.

Chemical Name: Crystalline silica (c-silica)

CAS Numbers: Various

Date: September 2019

Profile Status:FinalRoute:InhalationDuration:Intermediate

MRL Summary: There are insufficient data for derivation of an intermediate-duration inhalation MRL for c-silica.

Rationale for Not Deriving an MRL: Silicosis has been observed in workers exposed to "intense exposure" of fine c-silica dusts, such as those generated during sandblasting and denim sand blasting, for intermediate durations. However, no estimates of quantitative exposure data has been defined for "intense exposure." Furthermore, silicosis is a serious adverse effect that has the potential to cause death due to respiratory failure or lung cancer. Consistent with ATSDR's practice, LOAELs for serious health effects are not used as a basis for establishing MRLs. Therefore, an intermediate-duration inhalation MRL for c-silica was not derived.

Chemical Name: Crystalline silica (c-silica)

CAS Numbers: Various

Date: September 2019

Profile Status:FinalRoute:InhalationDuration:Chronic

MRL Summary: There are insufficient data for derivation of a chronic-duration inhalation MRL for c-silica.

Rationale for Not Deriving an MRL: Silicosis is the most sensitive effect of chronic-duration inhalation exposure to c-silica (see results of numerous studies summarized in Section 2.4). However, no NOAEL or threshold level for silicosis have been identified. In occupational studies, silicosis was observed for the lowest reported cumulative exposure range of 0–0.2 mg/m³-year (Steenland and Brown 1995a). Although several studies have identified LOAEL values for silicosis, silicosis is a serious adverse effect that has the potential to cause death due to respiratory failure or lung cancer. Consistent with ATSDR's practice, LOAELs for serious health effects are not used as a basis for establishing MRLs. Given the serious nature of silicosis, a chronic-duration inhalation MRL for c-silica was not derived.

Chemical Name: Crystalline silica (c-silica)

CAS Numbers: Various

Date: September 2019

Profile Status:FinalRoute:OralDuration:Acute

MRL Summary: There are insufficient data for derivation of an acute-duration oral MRL for c-silica.

Rationale for Not Deriving an MRL: Few studies on acute oral exposure to c-silica were identified and the available studies in laboratory animals do not identify critical effects (Oner et al. 2005, 2006). Given the ubiquitous nature of c-silica in the environment, it is assumed that incidental oral exposure of humans commonly occurs. No reports of adverse effects associated with incidental oral exposure to c-silica in the environment were identified. An acute-duration oral MRL for c-silica was not derived due to the lack of data identifying sensitive targets of the toxicity and the lack of dose-response data.

Chemical Name: Crystalline silica (c-silica)

CAS Numbers: Various

Date: September 2019

Profile Status: Final Route: Oral

Duration: Intermediate

MRL Summary: There are insufficient data for derivation of an intermediate-duration oral MRL for c-silica.

Rationale for Not Deriving an MRL: Only one intermediate-duration oral exposure study on c-silica was identified (Dobbie and Smith 1982), and this study did not identify any critical effects associated with intermediate oral exposure. Given the ubiquitous nature of c-silica in the environment, it is assumed that incidental oral exposure of humans commonly occurs. No reports of adverse effects associated with incidental oral exposure to c-silica in the environment were identified. Therefore, an intermediate-duration oral MRL for c-silica was not derived.

Chemical Name: Crystalline silica (c-silica)

CAS Numbers: Various

Date: September 2019

Profile Status:FinalRoute:OralDuration:Chronic

MRL Summary: There are insufficient data for derivation of a chronic-duration oral MRL for c-silica.

Rationale for Not Deriving an MRL: Two epidemiological studies evaluating effects of oral silica in drinking water on cognitive function did not find decreased cognitive function (Gillette-Guyonnet et al. 2005; Jacqmin-Gadda et al. 1996). However, these studies did not report the identity of the silica compound in water (e.g., c-silica or a-silica). No chronic-duration oral exposure studies on c-silica in animals were identified. Given the ubiquitous nature of c-silica in the environment, it is assumed that incidental oral exposure of humans commonly occurs. No reports of adverse effects associated with incidental oral exposure to c-silica in the environment were identified. The lack of toxicity data precludes derivation of a chronic-duration oral MRL for c-silica.

Chemical Name: Amorphous silica (a-silica)

CAS Numbers: Various

Date: September 2019

Profile Status:FinalRoute:InhalationDuration:Acute

MRL Summary: There are insufficient data for derivation of an acute-duration inhalation MRL for a-silica.

Rationale for Not Deriving an MRL: Results of the animal studies provide evidence that toxicological potency for respiratory effects can differ between different a-silica polymorphs (Arts et al. 2007; ECHA 2019; Johnson et al. 2000; Lee and Reuzel et al. 1991; Reuzel et al. 1991; Schepers et al. 1957b; Warheit et al. 1991, 1995). For example, serious respiratory distress and inflammation were observed in rats exposed to 17 mg/m³ of fumed hydrophilic silica (Aerosil 200) for 6 hours/day, 5 days/week for 2 weeks (Reuzel et al. 1991), whereas under the same exposure conditions, the only adverse respiratory effect observed for colloidal silica (Ludox) was an increase in neutrophils in bronchoalveolar lavage fluid at 50.5 mg/m³ (Warheit et al. 1991, 1995). Given the potentially important role of surface chemistry characteristics in the toxicological potency of silica compounds, there is considerable uncertainty regarding identification of NOAEL or LOAEL values that could serve as the basis of development of inhalation MRLs, as values based on a single a-silica polymorph may not apply to all forms of a-silica. Therefore, an acute-duration inhalation MRL for a-silica was not derived.

Chemical Name: Amorphous silica (a-silica)

CAS Numbers: Various

Date: September 2019

Profile Status:FinalRoute:InhalationDuration:Intermediate

MRL Summary: There are insufficient data for derivation of an intermediate-duration inhalation MRL for a-silica.

Rationale for Not Deriving an MRL: Results of the animal studies provide evidence that toxicological potency for respiratory effects can differ between different a-silica polymorphs (ECHA 20019; Johnson et al. 2000; Lee and Kelly 1992; Reuzel et al. 1991; Rosenbrunch 1992; Warheit et al. 1991, 1995; Schepers et al. 1957a,b,c; Tebbens et al. 1957; Warheit et al. 1991, 1995). For example, serious respiratory inflammation and fibrosis were observed in rats exposed to 1 mg/m³ of pyrogenic hydrophilic silica (Aerosil 200) for 6 hours/day, 5 days/week for 13 weeks (Reuzel et al. 1991), whereas under the same exposure conditions, the only adverse respiratory effect observed for colloidal silica (Ludox) was an increase in neutrophils in bronchoalveolar lavage fluid at 50.5 mg/m³ (Warheit et al. 1991, 1995). Given the potentially important role of surface chemistry characteristics in the toxicological potency of silica compounds, there is considerable uncertainty regarding identification of NOAEL or LOAEL values that could serve as the basis of development of inhalation MRLs, as values based on a single a-silica polymorph may not apply to all forms of a-silica. Therefore, an intermediate-duration inhalation MRL for a-silica was not derived.

Chemical Name: Amorphous silica (a-silica)

CAS Numbers: Various

Date: September 2019

Profile Status:FinalRoute:InhalationDuration:Chronic

MRL Summary: There are insufficient data for derivation of a chronic-duration inhalation MRL for a-silica.

Rationale for Not Deriving an MRL: As discussed above for the acute- and chronic-duration inhalation MRLs for a-silica, results of the animal studies provide evidence that toxicological potency for respiratory effects can differ between different a-silica polymorphs. However, available chronic-duration inhalation studies in animals do not provide sufficient information to determine if the toxicological potency for respiratory effects can differ between different a-silica polymorphs. Studies have reported NOAEL values for respiratory effects of 6.9–15 mg/m³ (Groth et al. 1981; Schepers 1962); however, these studies did not examine effects of higher exposures. In a series of studies conducted by Schepers (1981), adverse respiratory effects were observed at 126 mg/m³; however, lower exposures were not evaluated. Given the potentially important role of surface chemistry characteristics in the toxicological potency of silica compounds, there is considerable uncertainty regarding identification of NOAEL or LOAEL values that could serve as the basis of development of inhalation MRLs, as values based on a single a-silica polymorph may not apply to all forms of a-silica. Therefore, a chronic-duration inhalation MRL for a-silica was not derived.

Chemical Name: Amorphous silica (a-CAS Numbers: silica) Various Date: September 2019

Profile Status:FinalRoute:OralDuration:Acute

MRL Summary: There are insufficient data for derivation of an acute-duration oral MRL for a-silica.

Rationale for Not Deriving an MRL: Published and unpublished studies have evaluated the effects of acute-duration oral exposure of animals to a-silica (ECHA 2016; Lewison et al. 1994). These studies, which examined numerous toxicological endpoints, have not identified critical effects associated with acute-duration oral exposure. Therefore, an acute-duration oral MRL for a-silica was not derived.

Chemical Name: Amorphous silica (a-silica)

CAS Numbers: Various

Date: September 2019

Profile Status: Final **Route:** Oral

Duration: Intermediate

MRL Summary: There are insufficient data for derivation of an intermediate-duration oral MRL for a-silica.

Rationale for Not Deriving an MRL: Published and unpublished studies have evaluated the effects of intermediate-duration oral exposure of animals to a-silica (ECHA 2019; Lewison et al. 1994; Newberne and Wilson 2970; Takizawa et al. 1988; Woterbeek et al. 2015). These studies, which examined numerous toxicological endpoints, have not identified critical effects associated intermediate-duration oral exposure. Therefore, an intermediate-duration oral MRL for a-silica was not derived.

Chemical Name: Amorphous silica (a-silica)

CAS Numbers: Various

Date: September 2019

Profile Status:FinalRoute:OralDuration:Chronic

MRL Summary: There are insufficient data for derivation of a chronic-duration oral MRL for a-silica.

Rationale for Not Deriving an MRL: Few published and unpublished animal studies have evaluated the effects of chronic-duration oral exposure of animals to a-silica (ECHA 2019; Takizawa et al. 1988). These studies, which examined numerous toxicological endpoints, have not identified critical effects associated chronic-duration oral exposure. Therefore, a chronic-duration oral MRL for a-silica was not derived.

SILICA B-1

APPENDIX B. LITERATURE SEARCH FRAMEWORK FOR SILICA

The objective of the toxicological profile is to evaluate the potential for human exposure and the potential health hazards associated with inhalation, oral, or dermal/ocular exposure to silica.

B.1 LITERATURE SEARCH AND SCREEN

A literature search and screen was conducted to identify studies examining health effects, toxicokinetics, mechanisms of action, susceptible populations, biomarkers, chemical interactions, physical and chemical properties, production, use, environmental fate, environmental releases, and environmental and biological monitoring data for silica. ATSDR primarily focused on peer-reviewed articles without publication date or language restrictions. Non-peer-reviewed studies that were considered relevant to the assessment of the health effects of silica have undergone peer review by at least three ATSDR-selected experts who have been screened for conflict of interest. The inclusion criteria used to identify relevant studies examining the health effects of silica are presented in Table B-1.

Table B-1. Inclusion Criteria for the Literature Search and Screen

Health Effects

Species

Human

Laboratory mammals

Route of exposure

Inhalation

Oral

Dermal (or ocular)

Parenteral (these studies will be considered supporting data)

Health outcome

Death

Systemic effects

Body weight effects

Respiratory effects

Cardiovascular effects

Gastrointestinal effects

Hematological effects

Musculoskeletal effects

Hepatic effects

Renal effects

Dermal effects

Ocular effects

Endocrine effects

Immunological effects

Neurological effects

Reproductive effects

Developmental effects

Other noncancer effects

Table B-1. Inclusion Criteria for the Literature Search and Screen

Cancer

Toxicokinetics

Absorption

Distribution

Metabolism

Excretion

PBPK models

Biomarkers

Biomarkers of exposure

Biomarkers of effect

Interactions with other chemicals

Potential for human exposure

Releases to the environment

Air

Water

Soil

Environmental fate

Transport and partitioning

Transformation and degradation

Environmental monitoring

Air

Water

Sediment and soil

Other media

Biomonitoring

General populations

Occupation populations

B.1.1 Literature Search

The current literature search was intended to update the draft toxicological profile for silica released for public comment in 2017. The following main databases were searched in January 2018:

- PubMed
- National Library of Medicine's TOXLINE
- Scientific and Technical Information Network's TOXCENTER

The search strategy used the chemical names, Chemical Abstracts Service (CAS) numbers, synonyms, Medical Subject Headings (MeSH) headings, and keywords for silica. The query strings used for the literature search are presented in Table B-2.

The search was augmented by searching the Toxic Substances Control Act Test Submissions (TSCATS), NTP website, and National Institute of Health Research Portfolio Online Reporting Tools Expenditures and Results (NIH RePORTER) databases using the queries presented in Table B-3. Additional databases

were searched in the creation of various tables and figures, such as the TRI Explorer, the Substance Priority List (SPL) resource page, and other items as needed. Regulations applicable to silica were identified by searching international and U.S. agency websites and documents.

Review articles were identified and used for the purpose of providing background information and identifying additional references. ATSDR also identified reports from the grey literature, which included unpublished research reports, technical reports from government agencies, conference proceedings and abstracts, and theses and dissertations.

Table B-2. Database Query Strings

Database search date Query string

PubMed

01/2018

((2014/02/01:3000[dp] OR 2015/02/01:3000[mhda]) AND ((("silicon dioxide"[mh] AND silicosis[mh]) AND (amorphous[tw] OR calcined[tw])) OR (("silicon dioxide"[mh:noexp]) AND (("Silicon Dioxide/toxicity" [MeSH Terms] OR "Silicon Dioxide/adverse effects" [MeSH Terms] OR "Silicon Dioxide/poisoning" [MeSH Terms] OR "Silicon Dioxide/pharmacokinetics"[MeSH Terms] OR "Silicon Dioxide/blood"[MeSH Terms] OR "Silicon Dioxide/cerebrospinal fluid"[MeSH Terms] OR "Silicon Dioxide/urine"[MeSH Terms] OR "Silicon Dioxide/antagonists and inhibitors"[MeSH Terms]) OR ("Silicon Dioxide"[MeSH Terms] AND ("chemically induced"[MeSH Subheading] OR "environmental exposure"[MeSH Terms] OR "endocrine system"[mh] OR "hormones, hormone substitutes, and hormone antagonists"[mh] OR "endocrine disruptors"[mh])) OR ("Silicon Dioxide"[MeSH Terms] AND ("Computational biology"[mh] OR "Medical Informatics"[mh] OR Genomics[mh] OR Genome[mh] OR Proteomics[mh] OR Proteome[mh] OR Metabolomics[mh] OR Metabolome[mh] OR Genes[mh] OR "Gene expression"[mh] OR Phenotype[mh] OR genetics[mh] OR genotype[mh] OR Transcriptome[mh] OR ("Systems Biology"[mh] AND ("Environmental Exposure"[mh] OR "Epidemiological Monitoring"[mh] OR analysis[sh])) OR "Transcription, Genetic "[mh] OR "Reverse transcription"[mh] OR "Transcriptional activation"[mh] OR "Transcription factors"[mh] OR ("biosynthesis"[sh] AND (RNA[mh] OR DNA[mh])) OR "RNA, Messenger"[mh] OR "RNA, Transfer"[mh] OR "peptide biosynthesis"[mh] OR "protein biosynthesis"[mh] OR "Reverse Transcriptase Polymerase Chain Reaction"[mh] OR "Base Sequence"[mh] OR "Trans-activators"[mh] OR "Gene Expression Profiling"[mh])) OR ("Silicon Dioxide/metabolism"[MeSH Terms] AND ("humans"[MeSH Terms] OR "animals"[MeSH Terms])) OR ("Silicon Dioxide/pharmacology"[Mair]))) OR ("Quartz/toxicity"[MeSH Terms] OR "Quartz/adverse effects"[MeSH Terms] OR "Quartz/poisoning"[MeSH Terms] OR "Quartz/pharmacokinetics"[MeSH Terms] OR "Quartz/blood"[MeSH Terms] OR "Quartz/cerebrospinal fluid"[MeSH Terms] OR "Quartz/urine"[MeSH Terms] OR "Quartz/antagonists and inhibitors"[MeSH Terms]) OR ("Quartz"[MeSH Terms] AND ("chemically induced"[MeSH Subheading] OR "environmental exposure"[MeSH Terms] OR "endocrine system"[mh] OR "hormones, hormone substitutes, and hormone antagonists"[mh] OR "endocrine disruptors"[mh])) OR ("Quartz"[MeSH Terms] AND ("Computational biology"[mh] OR "Medical Informatics"[mh] OR Genomics[mh] OR Genome[mh] OR Proteomics[mh] OR Proteome[mh] OR Metabolomics[mh] OR Metabolome[mh] OR Genes[mh] OR "Gene expression"[mh] OR Phenotype[mh] OR genetics[mh] OR genotype[mh] OR Transcriptome[mh] OR ("Systems Biology"[mh] AND ("Environmental Exposure"[mh] OR "Epidemiological Monitoring"[mh] OR analysis[sh])) OR "Transcription, Genetic "[mh] OR "Reverse transcription"[mh] OR "Transcriptional activation"[mh] OR "Transcription factors"[mh] OR ("biosynthesis"[sh] AND (RNA[mh] OR DNA[mh])) OR "RNA, Messenger"[mh] OR "RNA, Transfer"[mh] OR "peptide biosynthesis"[mh] OR "protein biosynthesis"[mh] OR "Reverse Transcriptase Polymerase

Table B-2. Database Query Strings

B-4

Database search date Query string

Chain Reaction"[mh] OR "Base Sequence"[mh] OR "Trans-activators"[mh] OR "Gene Expression Profiling"[mh])) OR ("Quartz/metabolism"[MeSH Terms] AND ("humans"[MeSH Terms] OR "animals"[MeSH Terms])) OR ("Quartz/pharmacology"[Majr]) OR ("Diatomaceous earth/toxicity"[MeSH Terms] OR "Diatomaceous earth/adverse effects"[MeSH Terms] OR "Diatomaceous earth/poisoning"[MeSH Terms] OR "Diatomaceous earth/pharmacokinetics"[MeSH Terms] OR "Diatomaceous earth/blood"[MeSH Terms] OR "Diatomaceous earth/cerebrospinal fluid"[MeSH Terms] OR "Diatomaceous earth/urine"[MeSH Terms] OR "Diatomaceous earth/antagonists and inhibitors"[MeSH Terms]) OR ("Diatomaceous earth"[MeSH Terms] AND ("chemically induced"[MeSH Subheading] OR "environmental exposure"[MeSH Terms] OR "endocrine system"[mh] OR "hormones, hormone substitutes, and hormone antagonists"[mh] OR "endocrine disruptors"[mh])) OR ("Diatomaceous earth"[MeSH Terms] AND ("Computational biology"[mh] OR "Medical Informatics"[mh] OR Genomics[mh] OR Genome[mh] OR Proteomics[mh] OR Proteome[mh] OR Metabolomics[mh] OR Metabolome[mh] OR Genes[mh] OR "Gene expression"[mh] OR Phenotype[mh] OR genetics[mh] OR genotype[mh] OR Transcriptome[mh] OR ("Systems Biology"[mh] AND ("Environmental Exposure"[mh] OR "Epidemiological Monitoring"[mh] OR analysis[sh])) OR "Transcription, Genetic "[mh] OR "Reverse transcription"[mh] OR "Transcriptional activation"[mh] OR "Transcription factors"[mh] OR ("biosynthesis"[sh] AND (RNA[mh] OR DNA[mh])) OR "RNA, Messenger"[mh] OR "RNA, Transfer"[mh] OR "peptide biosynthesis"[mh] OR "protein biosynthesis"[mh] OR "Reverse Transcriptase Polymerase Chain Reaction"[mh] OR "Base Sequence"[mh] OR "Trans-activators"[mh] OR "Gene Expression Profiling"[mh])) OR ("Diatomaceous earth/metabolism"[MeSH Terms] AND ("humans"[MeSH Terms] OR "animals"[MeSH Terms])) OR ("Diatomaceous earth/pharmacology"[Mair]) OR ("Silica Gel/toxicity"[MeSH Terms] OR "Silica Gel/adverse effects"[MeSH Terms] OR "Silica Gel/poisoning"[MeSH Terms] OR "Silica Gel/pharmacokinetics"[MeSH Terms] OR "Silica Gel/blood"[MeSH Terms] OR "Silica Gel/cerebrospinal fluid"[MeSH Terms] OR "Silica Gel/urine"[MeSH Terms] OR "Silica Gel/antagonists and inhibitors"[MeSH Terms]) OR ("Silica Gel"[MeSH Terms] AND ("chemically induced"[MeSH Subheading] OR "environmental exposure"[MeSH Terms] OR "endocrine system"[mh] OR "hormones, hormone substitutes, and hormone antagonists"[mh] OR "endocrine disruptors"[mh])) OR ("Silica Gel"[MeSH Terms] AND ("Computational biology"[mh] OR "Medical Informatics"[mh] OR Genomics[mh] OR Genome[mh] OR Proteomics[mh] OR Proteome[mh] OR Metabolomics[mh] OR Metabolome[mh] OR Genes[mh] OR "Gene expression"[mh] OR Phenotype[mh] OR genetics[mh] OR genotype[mh] OR Transcriptome[mh] OR ("Systems Biology"[mh] AND ("Environmental Exposure"[mh] OR "Epidemiological Monitoring"[mh] OR analysis[sh])) OR "Transcription, Genetic "[mh] OR "Reverse transcription"[mh] OR "Transcriptional activation"[mh] OR "Transcription factors"[mh] OR ("biosynthesis"[sh] AND (RNA[mh] OR DNA[mh])) OR "RNA, Messenger"[mh] OR "RNA, Transfer"[mh] OR "peptide biosynthesis"[mh] OR "protein biosynthesis"[mh] OR "Reverse Transcriptase Polymerase Chain Reaction"[mh] OR "Base Sequence"[mh] OR "Trans-activators"[mh] OR "Gene Expression Profiling"[mh])) OR ("Silica Gel/metabolism"[MeSH Terms] AND ("humans"[MeSH Terms] OR "animals"[MeSH Terms])) OR ("Silica Gel/pharmacology"[Majr]) OR ("Beta-Quartz glass-ceramic"[nm]) OR (("17679-64-0"[tw] OR "Keatite"[tw] OR "13778-38-6"[tw] OR "Coesite"[tw] OR "13778-37-5"[tw] OR "Stishovite"[tw] OR "92283-58-4"[tw] OR "Moganite"[tw] OR "Dioxosilane"[tw] OR "Dioxosilane"[tw]) AND (to[sh] OR po[sh] OR ae[sh] OR pk[sh] OR (me[sh] AND ("humans"[mh] OR "animals"[mh])) OR ci[sh] OR bl[sh] OR cf[sh] OR ur[sh] OR "environmental exposure"[mh] OR "endocrine system"[mh] OR "hormones, hormone substitutes, and

B-5

Table B-2. Database Query Strings

Database search date Query string

hormone antagonists"[mh] OR "endocrine disruptors"[mh] OR (("Computational biology"[mh] OR "Medical Informatics"[mh] OR Genomics[mh] OR Genome[mh] OR Proteomics[mh] OR Proteome[mh] OR Metabolomics[mh] OR Metabolome[mh] OR Genes[mh] OR "Gene expression"[mh] OR Phenotype[mh] OR genetics[mh] OR genotype[mh] OR Transcriptome[mh] OR ("Systems Biology"[mh] AND ("Environmental Exposure"[mh] OR "Epidemiological Monitoring"[mh] OR analysis[sh])) OR "Transcription, Genetic "[mh] OR "Reverse transcription"[mh] OR "Transcriptional activation"[mh] OR "Transcription factors"[mh] OR ("biosynthesis"[sh] AND (RNA[mh] OR DNA[mh])) OR "RNA, Messenger"[mh] OR "RNA, Transfer"[mh] OR "peptide biosynthesis"[mh] OR "protein biosynthesis"[mh] OR "Reverse Transcriptase Polymerase Chain Reaction"[mh] OR "Base Sequence" [mh] OR "Trans-activators" [mh] OR "Gene Expression Profiling"[mh])) OR "pharmacology"[Mair] OR silicon dioxide/ai)) OR ("Silicosis/analysis"[Mesh] OR "Silicosis/anatomy and histology"[Mesh] OR "Silicosis/blood"[Mesh] OR "Silicosis/chemically induced"[Mesh] OR "Silicosis/classification"[Mesh] OR "Silicosis/complications"[Mesh] OR "Silicosis/cytology"[Mesh] OR "Silicosis/diagnosis"[Mesh] OR "Silicosis/enzymology"[Mesh] OR "Silicosis/epidemiology" [Mesh] OR "Silicosis/ethnology" [Mesh] OR "Silicosis/etiology"[Mesh] OR "Silicosis/genetics"[Mesh] OR "Silicosis/history"[Mesh] OR "Silicosis/immunology"[Mesh] OR "Silicosis/metabolism"[Mesh] OR "Silicosis/microbiology" [Mesh] OR "Silicosis/mortality" [Mesh] OR "Silicosis/pathology"[Mesh] OR "Silicosis/physiology"[Mesh] OR "Silicosis/physiopathology"[Mesh] OR "Silicosis/prevention and control"[Mesh] OR "Silicosis/psychology"[Mesh] OR "Silicosis/radiography"[Mesh] OR "Silicosis/radionuclide imaging"[Mesh] OR "Silicosis/statistics and numerical data"[Mesh] OR "Silicosis/ultrasonography"[Mesh] OR "Silicosis/urine"[Mesh] OR "Silicosis/veterinary" [Mesh] OR "Silicosis/virology" [Mesh]) OR ("silicosis" [mh] NOT silicosis/*[mh]))) OR ((2014/02/01:3000[dp] OR 2015/02/01:3000[crdat] OR 2015/02/01:3000[edat]) AND ("Accusand"[ti] OR "Aerosil"[ti] OR "Agate"[ti] OR "alpha-Cristobalite"[ti] OR "alpha-Crystobalite"[ti] OR "alpha-Quartz"[ti] OR "alpha-Tridymite"[ti] OR "Amethyst"[ti] OR "beta-Quartz"[ti] OR "Cab-O-sil"[ti] OR "Celatom"[ti] OR "Celite"[ti] OR "Chalcedony"[ti] OR "Cherts"[ti] OR "Chromaton"[ti] OR "Chromosorb G"[ti] OR "Chromosorb P"[ti] OR "Coesite"[ti] OR "Corasil II"[ti] OR "Cristobalit"[ti] OR "Cristobalite"[ti] OR "Cristoballite"[ti] OR "Crystobalite"[ti] OR "Crystoballite"[ti] OR "cuarzo"[ti] OR "Diatomaceous earth"[ti] OR "Diatomite"[ti] OR "Dicalite"[ti] OR "Dioxosilane"[ti] OR "DQ12"[ti] OR "Dri-Die"[ti] OR "Extrelut"[ti] OR "FIBROUS GLASS"[ti] OR "Flint"[ti] OR "Infusorial earth"[ti] OR "Kieselguhr"[ti] OR "Ludox"[ti] OR "Micro-cel"[ti] OR "Min-U-Sil"[ti] OR "Moganite"[ti] OR "Nalcoag"[ti] OR "Neosyl"[ti] OR "Novaculite"[ti] OR "Nyacol"[ti] OR "Porasil"[ti] OR "Quartz"[ti] OR "Quartz-beta"[ti] OR "Quarz"[ti] OR "Siderite"[ti] OR "Sikron F 600"[ti] OR "Silica"[ti] OR "Siliceous earth"[ti] OR "Silicic anhydride"[ti] OR "Silicon dioxide"[ti] OR "Silicon oxide"[ti] OR "Silicone dioxide"[ti] OR "Siloxid"[ti] OR "Siltex"[ti] OR "sio2"[ti] OR "Sipernat"[ti] OR "Snowit"[ti] OR "Spectrosil"[ti] OR "Suprasil"[ti] OR "Tridimite"[ti] OR "Tridymit"[ti] OR "Tridymite"[ti] OR ("Tripoli"[ti] NOT ("libya"[tw] OR "lebanon"[tw])) OR "Zipax"[ti] OR "Zorbax sil"[ti] OR "a-Cristobalite"[ti] OR "a-Crystobalite"[ti] OR "a-Quartz"[ti]) NOT medline[sb]))

"Acticel"[tw] OR "Admafine SO 25H"[tw] OR "Admafine SO 25R"[tw] OR "Admafine SO 32H"[tw] OR "Admafine SO-C 2"[tw] OR "Admafine SO-C 3"[tw] OR "Aerogel 200"[tw] OR "AF-SO 25R"[tw] OR "Aquafil"[tw] OR "Armsorb GKhl"[tw] OR "As 1 (silica)"[tw] OR "Belcron B 6000"[tw] OR "BF 100"[tw] OR "Borsil P"[tw] OR "Cab-O-grip II"[tw] OR "Cabosil N 5"[tw] OR "Cabosil st-1"[tw] OR "Calofrig FJ"[tw] OR "Carplex"[tw] OR "Cataloid"[tw] OR "Christensenite"[tw] OR "Chromatron N Super"[tw] OR

Table B-2. Database Query Strings

Database search date Query string

"Corning 7940"[tw] OR "CP-SilicaPLOT"[tw] OR "cristobalita"[tw] OR "CRS 1101-17"[tw] OR "CRS 1102RD8"[tw] OR "Crystalite 5K"[tw] OR "Crystalite A 1"[tw] OR "Crystalite A 2"[tw] OR "Crystalite AA"[tw] OR "Crystalite C"[tw] OR "Crystalite CRS"[tw] OR "Crystalite SS"[tw] OR "Crystalite VX-S"[tw] OR "Crystalite VX-SR"[tw] OR "Crystalite VX-X"[tw] OR "Crysvarl"[tw] OR "Denka F 90"[tw] OR "Denka FB 30"[tw] OR "Denka FB 44"[tw] OR "Denka FB 74"[tw] OR "Denka FS 30"[tw] OR "Elsil 100"[tw] OR "Elsil BF 100"[tw] OR "ENT 25,550"[tw] OR "EQ 912"[tw] OR "Extrusil"[tw] OR "Flintshot"[tw] OR "Fossil flour"[tw] OR "Fuselex"[tw] OR "Gold bond R"[tw] OR "GP 11I"[tw] OR "GP 7I"[tw] OR "HK 400"[tw] OR "Inducarb 0.5-1"[tw] OR "Keatite (SiO2)"[tw] OR "Manosil vn 3"[tw] OR "Marshalite"[tw] OR "Metacristobalite"[tw] OR "Mikrosil LM 300"[tw] OR "Mikrosil SP 10"[tw] OR "Mikrosil SP 3"[tw] OR "Millisil W 12"[tw] OR "Millisil W 3"[tw] OR "Millisil W 6"[tw] OR "Millisil W 6EST"[tw] OR "N1030"[tw] OR "Nalcast"[tw] OR "Nalco 1050"[tw] OR "Nalfloc N 1050"[tw] OR "Neosil"[tw] OR "Optocil"[tw] OR "Pigment White 27"[tw] OR "Plastorit"[tw] OR "Positive sol 130M"[tw] OR "Positive sol 232"[tw] OR "QG 100"[tw] OR "Quso 51"[tw] OR "Quso G 30"[tw] OR "Rancosil"[tw] OR "Randanite"[tw] OR "Rock crystal"[tw] OR "Santocel"[tw] OR "Sq-67"[tw] OR "Sibelco B 0012"[tw] OR "Sibelco M 10"[tw] OR "Sibelite M 3000"[tw] OR "Sibelite M 4000"[tw] OR "Sibelite M 6000"[tw] OR "Sicron F 300"[tw] OR "Sifraco C 10"[tw] OR "Sifraco C 600"[tw] OR "Sihelco B 2500"[tw] OR "Sikron 3000"[tw] OR "Sikron F 100"[tw] OR "Sikron H 200"[tw] OR "Sikron H 500"[tw] OR "Sikron H 600"[tw] OR "Sikron SF 300"[tw] OR "Sikron SF 500"[tw] OR "Sikron SF 600"[tw] OR "Sikron SF 6000"[tw] OR "Sikron SF 800"[tw] OR "Sil-Co-Sil"[tw] OR "Silane, dioxo-"[tw] OR "Silanox 101"[tw] OR "Silbond 006MST"[tw] OR "Silbond 3000MST"[tw] OR "Silbond 600EST"[tw] OR "Silbond FW 600EST"[tw] OR "Silbond FW 61EST"[tw] OR "Silbond VP 810-10/1EST"[tw] OR "Silcron F 600"[tw] OR "Silikil"[tw] OR "Silikill"[tw] OR "Silikill"[tw] OR "Silver bond B"[tw] OR "Silverbond 200"[tw] OR "Silverbond 325"[tw] OR "Snowtex 30"[tw] OR "Snowtex O"[tw] OR "Stishovite (SiO2)"[tw] OR "Syton 2X"[tw] OR "TGL 16319"[tw] OR "Tokusil TPLM"[tw] OR "tridimita"[tw] OR "Ultrasil VH 3"[tw] OR "Ultrasil VN 3"[tw] OR "Vitasil 220"[tw] OR "Vitreosil IR"[tw] OR "Vulkasil"[tw] OR "W 006"[tw] OR "Wessalon"[tw] OR "WGL 300"[tw] OR "Zeofree 80"[tw]

Toxline

01/2018

(7631-86-9 [rn] OR 14808-60-7 [rn] OR 61790-53-2 [rn] OR 68855-54-9 [rn] OR 99439-28-8 [rn] OR 14464-46-1 [rn] OR 1317-95-9 [rn] OR 15468-32-3 [rn] OR 112945-52-5 [rn] OR 112926-00-8 [rn] OR 60676-86-0 [rn] OR 17679-64-0 [rn] OR 13778-38-6 [rn] OR 13778-37-5 [rn] OR 92283-58-4 [rn]) AND 2014:2017 [yr] AND (ANEUPL [org] OR BIOSIS [org] OR CIS [org] OR DART [org] OR EMIC [org] OR EPIDEM [org] OR HEEP [org] OR HMTC [org] OR IPA [org] OR RISKLINE [org] OR MTGABS [org] OR NIOSH [org] OR NTIS [org] OR PESTAB [org] OR PPBIB [org]) AND NOT PubMed [org] AND NOT pubdart [org] ("accusand" OR "aerosil" OR "agate" OR "alpha cristobalite" OR "alpha crystobalite" OR alpha quartz" OR "alpha tridymite" OR "beta quartz" OR "cab o sil" OR "celatom" OR "celite" OR "chalcedony" OR "cherts" OR "chromaton" OR "chromosorb g" OR "chromosorb p" OR "coesite" OR "corasil ii" OR "cristobalit" OR "cristobalite" OR "cristoballite" OR "crystobalite" OR "crystoballite" OR "cuarzo" OR "diatomaceous earth" OR "diatomaceous silica" OR "diatomite" OR "dicalite" OR "dioxosilane" OR "dq12" OR "dri die" OR "extrelut" OR "fibrous glass" OR "flint" OR "infusorial earth" OR "kieselguhr") AND 2014:2017 [yr] AND (ANEUPL [org] OR BIOSIS [org] OR CIS [org] OR DART [org] OR EMIC [org] OR EPIDEM [org] OR HEEP [org] OR HMTC [org] OR IPA [org] OR RISKLINE [org] OR MTGABS [org] OR NIOSH [org] OR NTIS [org] OR PESTAB [org] OR PPBIB [org]) AND NOT PubMed [org] AND NOT pubdart [org]

Table B-2. Database Query Strings

Database search date Query string

("acticel" OR "admafine so 25h" OR "admafine so 25r" OR "admafine so 32h" OR "admafine so c 2" OR "admafine so c 3" OR "aerogel 200" OR "af so 25r" OR "aquafil" OR "armsorb gkhi" OR "as 1 (silica) " OR "belcron b 6000" OR "bf 100" OR "borsil p" OR "cab o grip ii" OR "cab o sperse" OR "cabosil n 5" OR "cabosil st 1" OR "calofrig fj" OR "carplex" OR "cataloid" OR "christensenite" OR "chromatron n super" OR "corning 7940" OR "cp silicaplot" OR "cristobalita" OR "crs 1101 17" OR "crs 1102rd8" OR "crystalite 5k" OR "crystalite a 1" OR "crystalite a 2" OR "crystalite aa" OR "crystalite c" OR "crystalite crs" OR "crystalite ss" OR "crystalite vx s" OR "crystalite vx s" OR "crystalite vx x" OR "crystalite org] OR BIOSIS [org] OR CIS [org] OR DART [org] OR EMIC [org] OR EPIDEM [org] OR HEEP [org] OR HMTC [org] OR IPA [org] OR RISKLINE [org] OR MTGABS [org] OR NIOSH [org] OR NTIS [org] OR PESTAB [org] OR PPBIB [org])

("denka f 90" OR "denka fb 30" OR "denka fb 44" OR "denka fb 74" OR "denka fs 30" OR "elsil 100" OR "elsil bf 100" OR "ent 25 550" OR "eq 912" OR "extrusil" OR "flintshot" OR "fossil flour" OR "fuselex" OR "gold bond r" OR "gp 11i" OR "gp 7i" OR "hk 400" OR "inducarb 0 5 1" OR "keatite (sio2) " OR "manosil vn 3" OR "marshalite" OR "metacristobalite" OR "mikrosil Im 300" OR "mikrosil sp 10" OR "mikrosil sp 3" OR "millisil w 12" OR "millisil w 3" OR "millisil w 6" OR "millisil w 6est" OR "Moganite" OR "n1030" OR "nalcast" OR "nalco 1050" OR "nalfloc n 1050" OR "neosil" OR "optocil" OR "pigment white 27" OR "plastorit" OR "positive sol 130m" OR "positive sol 232" OR "qg 100" OR "quso 51" OR "quso g 30") AND 2014:2017 [yr] AND (ANEUPL [org] OR BIOSIS [org] OR CIS [org] OR DART [org] OR EMIC [org] OR EPIDEM [org] OR HEEP [org] OR HMTC [org] OR IPA [org] OR RISKLINE [org] OR MTGABS [org] OR NIOSH [org] OR NTIS [org] OR PESTAB [org] OR PPBIB [org]) AND NOT PubMed [org] AND NOT pubdart [org]

("ludox" OR "micro cel" OR "min u sil" OR "nalcoag" OR "neosyl" OR "novaculite" OR "nyacol" OR "porasil" OR "quartz" OR "quartz beta" OR "quarz" OR "siderite" OR "sikron f 600" OR "silica" OR "siliceous earth" OR "silicic anhydride" OR "silicon dioxide" OR "silicon oxide" OR "silicon dioxide" OR "silicon dioxide" OR "silicon dioxide" OR "silicon dioxide" OR "silicon oxide" OR "silicon dioxide" OR "silicon oxide" OR "silicon dioxide" OR "si

("rancosil" OR "randanite" OR "rock crystal" OR "santocel" OR "sg 67" OR "sibelco b 0012" OR "sibelco m 10" OR "sibelite m 3000" OR "sibelite m 4000" OR "sibelite m 6000" OR "sicron f 300" OR "sifraco c 10" OR "sifraco c 600" OR "sihelco b 2500" OR "sikron 3000" OR "sikron f 100" OR "sikron h 200" OR "sikron h 500" OR "sikron h 600" OR "sikron sf 300" OR "sikron sf 500" OR "sikron sf 600" OR "sikron sf 6000" OR "sikron sf 800" OR "sil co sil" OR "silane dioxo " OR "silanox 101" OR "silbond 006mst" OR "silbond 3000mst" OR "silbond 600est" OR "silbond fw 600est" OR "silbond fw 61est" OR "silbond vp 810 10 1est" OR "silcron f 600" OR "silikil" OR "silikill" OR "sillikolloid" OR "silver bond b" OR "silverbond 200" OR "silverbond 325" OR "snowtex 30" OR "snowtex o" OR "stishovite (sio2) " OR "syton 2x" OR "tgl 16319" OR "tokusil tplm" OR "tridimita" OR "ultrasil vh 3" OR "ultrasil vn 3" OR "vitasil 220" OR "vitreosil ir" OR "vulkasil" OR "w 006" OR "wessalon" OR "wgl 300" OR "zeofree 80") AND 2014:2017 [yr] AND (ANEUPL [org] OR BIOSIS [org] OR CIS [org] OR DART [org] OR EMIC [org] OR EPIDEM [org] OR NIOSH [org] OR NTIS [org] OR PESTAB [org] OR PPBIB [org]) AND NOT PubMed [org] AND NOT pubdart [org] OR

APPENDIX B

Table B-2. Database Query Strings

```
Database
search date Query string
Toxcenter
01/2018
           => d hist full
             (FILE 'HOME' ENTERED AT 12:14:48 ON 18 JAN 2018)
             FILE 'TOXCENTER' ENTERED AT 12:16:10 ON 18 JAN 2018
           CHARGED TO COST=EH011.05.LB.02.05
                101729 SEA 7631-86-9 OR 14808-60-7 OR 61790-53-2 OR 68855-54-9 OR
                  99439-28-8 OR 14464-46-1 OR 1317-95-9 OR 15468-32-3 OR
                   112945-52-5 OR 112926-00-8 OR 60676-86-0 OR 17679-64-0 OR
                   13778-38-6 OR 13778-37-5 OR 92283-58-4
          L2
                 11170 SEA SILICOSIS/TI,CT,ST,IT
           L3
                110260 SEA L1 OR L2
           L4
                 66684 SEA L3 NOT (PATENT/DT OR TSCATS/FS)
          L5
                 12750 SEA L4 AND PY>=2014
                  ACT TOXQUERY/Q
           L6
                   QUE (CHRONIC OR IMMUNOTOX? OR NEUROTOX? OR TOXICOKIN? OR
                  BIOMARKER? OR NEUROLOG?)
           L7
                   QUE (PHARMACOKIN? OR SUBCHRONIC OR PBPK OR
           EPIDEMIOLOGY/ST.CT.
                  IT)
                   QUE (ACUTE OR SUBACUTE OR LD50# OR LD(W)50 OR LC50# OR
          L8
                  LC(W)50)
                   QUE (TOXICITY OR ADVERSE OR POISONING)/ST,CT,IT
           L9
           L10
                    QUE (INHAL? OR PULMON? OR NASAL? OR LUNG? OR RESPIR?)
           L11
                    QUE ((OCCUPATION? OR WORKPLACE? OR WORKER?) AND EXPOS?)
                    QUE (ORAL OR ORALLY OR INGEST? OR GAVAGE? OR DIET OR DIETS
           L12
           OR
                  DIETARY OR DRINKING(W)WATER?)
                    QUE (MAXIMUM AND CONCENTRATION? AND (ALLOWABLE OR
           L13
           PERMISSIBLE))
          L14
                    QUE (ABORT? OR ABNORMALIT? OR EMBRYO? OR CLEFT? OR FETUS?)
          L15
                    QUE (FOETUS? OR FETAL? OR FOETAL? OR FERTIL? OR MALFORM?
           OR
                  OVUM?)
                    QUE (OVA OR OVARY OR PLACENTA? OR PREGNAN? OR PRENATAL?)
           L16
                    QUE (PERINATAL? OR POSTNATAL? OR REPRODUC? OR STERIL? OR
           L17
                  TERATOGEN?)
                    QUE (SPERM OR SPERMAC? OR SPERMAG? OR SPERMATI? OR
          L18
           SPERMAS? OR
                  SPERMATOB? OR SPERMATOC? OR SPERMATOG?)
           L19
                    QUE (SPERMATOI? OR SPERMATOL? OR SPERMATOR? OR
           SPERMATOX? OR
                  SPERMATOZ? OR SPERMATU? OR SPERMI? OR SPERMO?)
           L20
                    QUE (NEONAT? OR NEWBORN? OR DEVELOPMENT OR
           DEVELOPMENTAL?)
           L21
                    QUE (ENDOCRIN? AND DISRUPT?)
           L22
                    QUE (ZYGOTE? OR CHILD OR CHILDREN OR ADOLESCEN? OR
```

QUE (WEAN? OR OFFSPRING OR AGE(W)FACTOR?)

QUE (DERMAL? OR DERMIS OR SKIN OR EPIDERM? OR CUTANEOUS?)

INFANT?)

L23 L24

B-9

Table B-2. Database Query Strings

	Table B 2. Balabase Query Strings
Database	
search date	Query string
	L25 QUE (CARCINOG? OR COCARCINOG? OR CANCER? OR PRECANCER? OR
	NEOPLAS?) L26 QUE (TUMOR? OR TUMOUR? OR ONCOGEN? OR LYMPHOMA? OR CARCINOM?)
	L27 QUE (GENETOX? OR GENOTOX? OR MUTAGEN? OR GENETIC(W)TOXIC?)
	L28 QUE (NEPHROTOX? OR HEPATOTOX?) L29 QUE (ENDOCRIN? OR ESTROGEN? OR ANDROGEN? OR HORMON?) L30 QUE (OCCUPATION? OR WORKER? OR WORKPLACE? OR EPIDEM?) L31 QUE L6 OR L7 OR L8 OR L9 OR L10 OR L11 OR L12 OR L13 OR L14 OR L15 OR L16 OR L17 OR L18 OR L19 OR L20 OR L21 OR L22 OR L23 OR L24 OR L25 OR L26 OR L27 OR L28 OR L29 OR L30
	L32 QUE (RAT OR RATS OR MOUSE OR MICE OR GUINEA(W)PIG? OR MURIDAE
	OR DOG OR DOGS OR RABBIT? OR HAMSTER? OR PIG OR PIGS OR SWINE
	OR PORCINE OR MONKEY? OR MACAQUE?) L33 QUE (MARMOSET? OR FERRET? OR GERBIL? OR RODENT? OR LAGOMORPHA
	OR BABOON? OR CANINE OR CAT OR CATS OR FELINE OR MURINE) L34 QUE L31 OR L32 OR L33 L35 QUE (NONHUMAN MAMMALS)/ORGN L36 QUE L34 OR L35
	QUE (HUMAN OR HUMANS OR HOMINIDAE OR MAMMALS OR MAMMAMMALS OR MAMMALS OR MAMM
	PRIMATES OR PRIMATE?) L38 QUE L36 OR L37
	L39 5004 SEA L5 AND L36 L40 1410 SEA L39 AND MEDLINE/FS L41 453 SEA L39 AND BIOSIS/FS L42 3124 SEA L39 AND CAPLUS/FS
	L43 17 SEA L39 NOT (MEDLINE/FS OR BIOSIS/FS OR CAPLUS/FS) L44 4295 DUP REM L40 L41 L43 L42 (709 DUPLICATES REMOVED) L*** DEL 1410 S L39 AND MEDLINE/FS L*** DEL 1410 S L39 AND MEDLINE/FS L45 1410 SEA L44
	L*** DEL 453 S L39 AND BIOSIS/FS L*** DEL 453 S L39 AND BIOSIS/FS L46 270 SEA L44
	L*** DEL 3124 S L39 AND CAPLUS/FS L*** DEL 3124 S L39 AND CAPLUS/FS
	L47 2601 SEA L44 L*** DEL 17 S L39 NOT (MEDLINE/FS OR BIOSIS/FS OR CAPLUS/FS) L*** DEL 17 S L39 NOT (MEDLINE/FS OR BIOSIS/FS OR CAPLUS/FS) L48 14 SEA L44
	L49 2885 SEA (L45 OR L46 OR L47 OR L48) NOT MEDLINE/FS D SCAN L49

	Table B-3. Strategies to Augment the Literature Search			
Source	Query and number screened when available			
TSCATS ^a				
02/2019	Compounds searched: 7631-86-9; 14808-60-7; 99439-28-8; 14464-46-1; 1317-95-9; 15468-32-3; 112945-52-5; 112926-00-8; 61790-53-2; 60676-86-0; 68855-54-9; 17679-64-0; 13778-38-6; 13778-37-5; 92283-58-4			
NTP				
01/2018	"7631-86-9" OR "14808-60-7" OR "61790-53-2" OR "68855-54-9" OR "99439-28-8" OR "14464-46-1" OR "1317-95-9" OR "15468-32-3" OR "112945-52-5" OR "112926-00-8" OR "60676-86-0" OR "17679-64-0" OR "13778-38-6" OR "13778-37-5" OR "92283-58-4"			
Pogulations as	"Accusand" OR "Aerosil" OR "Agate" OR "alpha-Cristobalite" OR "alpha-Crystobalite" OR "alpha-Quartz" OR "alpha-Tridymite" OR "beta-Quartz" OR "Cab-O-sil" OR "Celatom" OR "Celite" OR "Chalcedony" OR "Cherts" OR "Chromaton" OR "Chromosorb G" OR "Chromosorb P" OR "Coesite" OR "Corasil II" OR "Cristobalit" OR "Cristobalite" OR "Cristobalite" OR "Crystobalite" OR "Crystoballite" OR "crystoballite" OR "Diatomaceous earth" OR "Diatomaceous silica" OR "Diatomite" OR "Dicalite" OR "Dioxosilane" OR "DQ12" OR "Dri-Die" OR "Extrelut" OR "FIBROUS GLASS" OR "Flint" OR "Infusorial earth" OR "Kieselguhr" OR "Ludox" OR "Micro-cel" OR "Min-U-Sil" OR "Moganite" OR "Nalcoag" OR "Neosyl" OR "Novaculite" OR "Nyacol" OR "Porasil" OR "Quartz" OR "Quartz-beta" OR "Quarz" OR "Siderite" OR "Sikron F 600" OR "Silica" OR "Siliceous earth" OR "Silicic anhydride" OR "Silicon dioxide" OR "Silicon oxide" OR "Silicone dioxide" OR "Siloxid" OR "Siltex" OR "Sipernat" OR "Snowit" OR "Spectrosil" OR "Suprasil" OR "Tridimite" OR "Tridymit" OR "Tridymite" OR "Tridymite" OR "Tripoli" OR "Zipax" OR "Zorbax sil" OR "a-Cristobalite" OR "a-Crystobalite"			

Regulations.gov

02/2019

Compounds searched: 7631-86-9; 14808-60-7; 99439-28-8; 14464-46-1; 1317-95-9; 15468-32-3; 112945-52-5; 112926-00-8; 61790-53-2; 60676-86-0; 68855-54-9; 17679-64-0; 13778-38-6; 13778-37-5; 92283-58-4

NIH RePORTER

02/2019

Active projects: "Accusand" OR "Aerosil" OR "Agate" OR "alpha-Cristobalite" OR "alpha-Crystobalite" OR "alpha-Quartz" OR "alpha-Tridymite" OR "Amethyst" OR "beta-Quartz" OR "Cab-O-sil" OR "Celatom" OR "Celite" OR "Chalcedony" OR "Cherts" OR "Chromaton" OR "Chromosorb G" OR "Chromosorb P" OR "Coesite" OR "Corasil II" OR "Cristobalit" OR "Cristobalite" OR "Cristobalite" OR "Crystobalite" OR "Crystobalite" OR "Diatomaceous earth" OR "Diatomite" OR "Dicalite" OR "Dioxosilane" OR "DQ12" OR "Dri-Die" OR "Extrelut" OR "FIBROUS GLASS" OR "Flint" OR "Infusorial earth" OR "Kieselguhr" OR "Ludox" OR "Micro-cel" OR "Min-U-Sil" OR "Moganite" OR "Nalcoag" OR "Neosyl" OR "Novaculite" OR "Nyacol" OR "Porasil" OR "Quartz" OR "Quartz-beta" OR "Quarz" OR "Siderite" OR "Sikron F 600" OR "Silica" OR "Silicone dioxide" OR "Silicic anhydride" OR "Silicon dioxide" OR "Silicon oxide" OR "Silicone dioxide" OR "Siloxid" OR "Siltex" OR "sio2" OR "Sipernat" OR "Snowit" OR "Spectrosil" OR "Suprasil" OR "Tridimite" OR "Tridymit" OR "Tridymite" OR "Zipax" OR "Zorbax sil" OR "a-Cristobalite" OR "a-Crystobalite" OR "a-Crystobalite" OR "a-Crystobalite" OR "a-Crystobalite" OR "a-Crystobalite" OR "Accustate" OR "Accustate OR "Accustate" OR "Accustate OR "Accust

Active projects: "Acticel" OR "Admafine SO 25H" OR "Admafine SO 25R" OR "Admafine SO 32H" OR "Admafine SO-C 2" OR "Admafine SO-C 3" OR "Aerogel 200" OR "AF-SO 25R" OR "Aquafil" OR "Armsorb GKhl" OR "As 1 (silica)" OR "Belcron B 6000" OR "BF 100" OR "Borsil P" OR "Cab-O-grip II" OR "Cab-O-sperse" OR "Cabosil N 5" OR "Cabosil st-1" OR "Calofrig FJ" OR "Carplex" OR "Cataloid" OR

Table B-3. Strategies to Augment the Literature Search

Source

Query and number screened when available

"Christensenite" OR "Chromatron N Super" OR "Corning 7940" OR "CP-SilicaPLOT" OR "cristobalita" OR "CRS 1101-17" OR "CRS 1102RD8" OR "Crystalite 5K" OR "Crystalite A 1" OR "Crystalite A 2" OR "Crystalite AA" OR "Crystalite C" OR "Crystalite CRS" OR "Crystalite SS" OR "Crystalite VX-S" OR "Crystalite VX-SR" OR "Crystalite VX-X" OR "Crysvarl" OR "Denka F 90" OR "Denka FB 30" OR "Denka FB 44" OR "Denka FB 74" OR "Denka FS 30" OR "Elsil 100" OR "Elsil BF 100" OR "ENT 25,550" OR "EQ 912" OR "Extrusil" OR "Flintshot" OR "Fossil flour" OR "Fuselex" OR "Gold bond R" OR "GP 11I" OR "GP 7I" OR "HK 400" OR "Inducarb 0.5-1" OR "Keatite (SiO2)" OR "Manosil vn 3" OR "Marshalite" OR "Metacristobalite" OR "Mikrosil LM 300" OR "Mikrosil SP 10" OR "Mikrosil SP 3" OR "Millisil W 12" OR "Millisil W 3" OR "Millisil W 6" OR "Millisil W 6EST" OR "N1030" OR "Nalcast" OR "Nalco 1050" OR "Nalfloc N 1050" OR "Neosil" OR "Optocil" OR "Pigment White 27" OR "Plastorit" OR "Positive sol 130M" OR "Positive sol 232" OR "QG 100" OR "Quso 51" OR "Quso G 30" OR "Rancosil" OR "Randanite" OR "Rock crystal" OR "Santocel" OR "Sg-67" OR "Sibelco B 0012" OR "Sibelco M 10" OR "Sibelite M 3000" OR "Sibelite M 4000" OR "Sibelite M 6000" OR "Sicron F 300" OR "Sifraco C 10" OR "Sifraco C 600" OR "Sihelco B 2500" OR "Sikron 3000" OR "Sikron F 100" OR "Sikron H 200" OR "Sikron H 500" OR "Sikron H 600" OR "Sikron SF 300" OR "Sikron SF 500" OR "Sikron SF 600" OR "Sikron SF 6000" OR "Sikron SF 800" OR "Sil-Co-Sil" OR "Silane, dioxo-" OR "Silanox 101" OR "Silbond 006MST" OR "Silbond 3000MST" OR "Silbond 600EST" OR "Silbond FW 600EST" OR "Silbond FW 61EST" OR "Silbond VP 810-10/1EST" OR "Silcron F 600" OR "Silikil" OR "Silikill" OR "Sillikolloid" OR "Silver bond B" OR "Silverbond 200" OR "Silverbond 325" OR "Snowtex 30" OR "Snowtex O" OR "Stishovite (SiO2)" OR "Syton 2X" OR "TGL 16319" OR "Tokusil TPLM" OR "tridimita" OR "Ultrasil VH 3" OR "Ultrasil VN 3" OR "Vitasil 220" OR "Vitreosil IR" OR "Vulkasil" OR "W 006" OR "Wessalon" OR "WGL 300" OR "Zeofree 80"

Other

Identified throughout the assessment process

^aSeveral versions of the TSCATS database were searched, as needed, by CASRN including TSCATS1 via Toxline (no date limit), TSCATS2 via https://yosemite.epa.gov/oppts/epatscat8.nsf/ReportSearch?OpenForm (date restricted by EPA receipt date), and TSCATS via CDAT (date restricted by 'Mail Received Date Range'), as well as google for recent TSCA submissions.

The 2018 results were:

- Number of records identified from PubMed, TOXLINE, and TOXCENTER (after duplicate removal): 6,522
- Number of records identified from other strategies: 103
- Total number of records to undergo literature screening: 6,625

B.1.2 Literature Screening

A two-step process was used to screen the literature search to identify relevant studies on silica:

- Title and abstract screen
- Full text screen

Title and Abstract Screen. Within the reference library, titles and abstracts were screened manually for relevance. Studies that were considered relevant (see Table B-1 for inclusion criteria) were moved to the

second step of the literature screening process. Studies were excluded when the title and abstract clearly indicated that the study was not relevant to the toxicological profile.

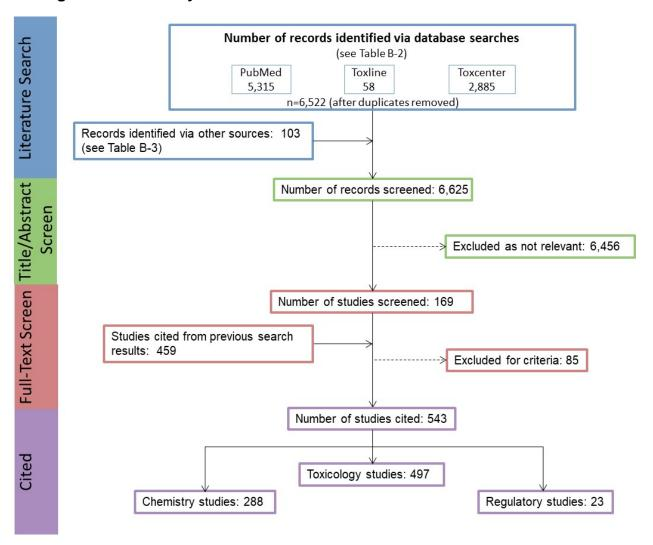
- Number of titles and abstracts screened: 6,625
- Number of studies considered relevant and moved to the next step: 169

Full Text Screen. The second step in the literature screening process was a full text review of individual studies considered relevant in the title and abstract screen step. Each study was reviewed to determine whether it was relevant for inclusion in the toxicological profile.

- Number of studies undergoing full text review: 169
- Number of studies cited from the search results of the pre-public draft of the toxicological profile: 459
- Total number of studies cited in the profile: 543

A summary of the results of the literature search and screening is presented in Figure B-1.

Figure B-1. January 2018 Literature Search Results and Screen for Silica



SILICA C-1

APPENDIX C. USER'S GUIDE

Chapter 1. Relevance to Public Health

This chapter provides an overview of U.S. exposures, a summary of health effects based on evaluations of existing toxicologic, epidemiologic, and toxicokinetic information, and an overview of the minimal risk levels. This is designed to present interpretive, weight-of-evidence discussions for human health endpoints by addressing the following questions:

- 1. What effects are known to occur in humans?
- 2. What effects observed in animals are likely to be of concern to humans?
- 3. What exposure conditions are likely to be of concern to humans, especially around hazardous waste sites?

Minimal Risk Levels (MRLs)

Where sufficient toxicologic information is available, ATSDR derives MRLs for inhalation and oral routes of entry at each duration of exposure (acute, intermediate, and chronic). These MRLs are not meant to support regulatory action, but to acquaint health professionals with exposure levels at which adverse health effects are not expected to occur in humans.

MRLs should help physicians and public health officials determine the safety of a community living near a hazardous substance emission, given the concentration of a contaminant in air or the estimated daily dose in water. MRLs are based largely on toxicological studies in animals and on reports of human occupational exposure.

MRL users should be familiar with the toxicologic information on which the number is based. Section 1.2, Summary of Health Effects, contains basic information known about the substance. Other sections, such as Section 3.2 Children and Other Populations that are Unusually Susceptible and Section 3.4 Interactions with Other Substances, provide important supplemental information.

MRL users should also understand the MRL derivation methodology. MRLs are derived using a modified version of the risk assessment methodology that the Environmental Protection Agency (EPA) provides (Barnes and Dourson 1988) to determine reference doses (RfDs) for lifetime exposure.

To derive an MRL, ATSDR generally selects the most sensitive endpoint which, in its best judgement, represents the most sensitive human health effect for a given exposure route and duration. ATSDR cannot make this judgement or derive an MRL unless information (quantitative or qualitative) is available for all potential systemic, neurological, and developmental effects. If this information and reliable quantitative data on the chosen endpoint are available, ATSDR derives an MRL using the most sensitive species (when information from multiple species is available) with the highest no-observed-adverse-effect level (NOAEL) that does not exceed any adverse effect levels. When a NOAEL is not available, a lowest-observed-adverse-effect level (LOAEL) can be used to derive an MRL, and an uncertainty factor of 10 must be employed. Additional uncertainty factors of 10 must be used both for human variability to protect sensitive subpopulations (people who are most susceptible to the health effects caused by the substance) and for interspecies variability (extrapolation from animals to humans). In deriving an MRL, these individual uncertainty factors are multiplied together. The product is then divided into the inhalation concentration or oral dosage selected from the study. Uncertainty factors used in developing a

substance-specific MRL are provided in the footnotes of the levels of significant exposure (LSE) tables that are provided in Chapter 2. Detailed discussions of the MRLs are presented in Appendix A.

Chapter 2. Health Effects

Tables and Figures for Levels of Significant Exposure (LSE)

Tables and figures are used to summarize health effects and illustrate graphically levels of exposure associated with those effects. These levels cover health effects observed at increasing dose concentrations and durations, differences in response by species and MRLs to humans for noncancer endpoints. The LSE tables and figures can be used for a quick review of the health effects and to locate data for a specific exposure scenario. The LSE tables and figures should always be used in conjunction with the text. All entries in these tables and figures represent studies that provide reliable, quantitative estimates of NOAELs, LOAELs, or Cancer Effect Levels (CELs).

The legends presented below demonstrate the application of these tables and figures. Representative examples of LSE tables and figures follow. The numbers in the left column of the legends correspond to the numbers in the example table and figure.

TABLE LEGEND

See Sample LSE Table (page C-5)

- (1) Route of exposure. One of the first considerations when reviewing the toxicity of a substance using these tables and figures should be the relevant and appropriate route of exposure.

 Typically, when sufficient data exist, three LSE tables and two LSE figures are presented in the document. The three LSE tables present data on the three principal routes of exposure (i.e., inhalation, oral, and dermal). LSE figures are limited to the inhalation and oral routes. Not all substances will have data on each route of exposure and will not, therefore, have all five of the tables and figures. Profiles with more than one chemical may have more LSE tables and figures.
- (2) Exposure period. Three exposure periods—acute (<15 days), intermediate (15–364 days), and chronic (≥365 days)—are presented within each relevant route of exposure. In this example, two oral studies of chronic-duration exposure are reported. For quick reference to health effects occurring from a known length of exposure, locate the applicable exposure period within the LSE table and figure.
- (3) <u>Figure key</u>. Each key number in the LSE table links study information to one or more data points using the same key number in the corresponding LSE figure. In this example, the study represented by key number 51 identified NOAELs and less serious LOAELs (also see the three "51R" data points in sample LSE Figure 2-X).
- (4) <u>Species (strain) No./group</u>. The test species (and strain), whether animal or human, are identified in this column. The column also contains information on the number of subjects and sex per group. Chapter 1, Relevance to Public Health, covers the relevance of animal data to human toxicity and Section 3.1, Toxicokinetics, contains any available information on comparative toxicokinetics. Although NOAELs and LOAELs are species specific, the levels are extrapolated to equivalent human doses to derive an MRL.
- (5) <u>Exposure parameters/doses</u>. The duration of the study and exposure regimens are provided in these columns. This permits comparison of NOAELs and LOAELs from different studies. In this case (key number 51), rats were orally exposed to "Chemical X" via feed for 2 years. For a

- more complete review of the dosing regimen, refer to the appropriate sections of the text or the original reference paper (i.e., Aida et al. 1992).
- Parameters monitored. This column lists the parameters used to assess health effects. Parameters monitored could include serum (blood) chemistry (BC), behavioral (BH), biochemical changes (BI), body weight (BW), clinical signs (CS), developmental toxicity (DX), enzyme activity (EA), food intake (FI), fetal toxicity (FX), gross necropsy (GN), hematology (HE), histopathology (HP), lethality (LE), maternal toxicity (MX), organ function (OF), ophthalmology (OP), organ weight (OW), teratogenicity (TG), urinalysis (UR), and water intake (WI).
- (7) Endpoint. This column lists the endpoint examined. The major categories of health endpoints included in LSE tables and figures are death, body weight, respiratory, cardiovascular, gastrointestinal, hematological, musculoskeletal, hepatic, renal, dermal, ocular, endocrine, immunological, neurological, reproductive, developmental, other noncancer, and cancer. "Other noncancer" refers to any effect (e.g., alterations in blood glucose levels) not covered in these systems. In the example of key number 51, three endpoints (body weight, hematological, and hepatic) were investigated.
- (8) <u>NOAEL</u>. A NOAEL is the highest exposure level at which no adverse effects were seen in the organ system studied. The body weight effect reported in key number 51 is a NOAEL at 25.5 mg/kg/day. NOAELs are not reported for cancer and death; with the exception of these two endpoints, this field is left blank if no NOAEL was identified in the study.
- (9) LOAEL. A LOAEL is the lowest dose used in the study that caused an adverse health effect. LOAELs have been classified into "Less Serious" and "Serious" effects. These distinctions help readers identify the levels of exposure at which adverse health effects first appear and the gradation of effects with increasing dose. A brief description of the specific endpoint used to quantify the adverse effect accompanies the LOAEL. Key number 51 reports a less serious LOAEL of 6.1 mg/kg/day for the hepatic system, which was used to derive a chronic exposure, oral MRL of 0.008 mg/kg/day (see footnote "c"). MRLs are not derived from serious LOAELs. A cancer effect level (CEL) is the lowest exposure level associated with the onset of carcinogenesis in experimental or epidemiologic studies. CELs are always considered serious effects. The LSE tables and figures do not contain NOAELs for cancer, but the text may report doses not causing measurable cancer increases. If no LOAEL/CEL values were identified in the study, this field is left blank.
- (10) <u>Reference</u>. The complete reference citation is provided in Chapter 8 of the profile.
- (11) <u>Footnotes</u>. Explanations of abbreviations or reference notes for data in the LSE tables are found in the footnotes. For example, footnote "c" indicates that the LOAEL of 6.1 mg/kg/day in key number 51 was used to derive an oral MRL of 0.008 mg/kg/day.

FIGURE LEGEND

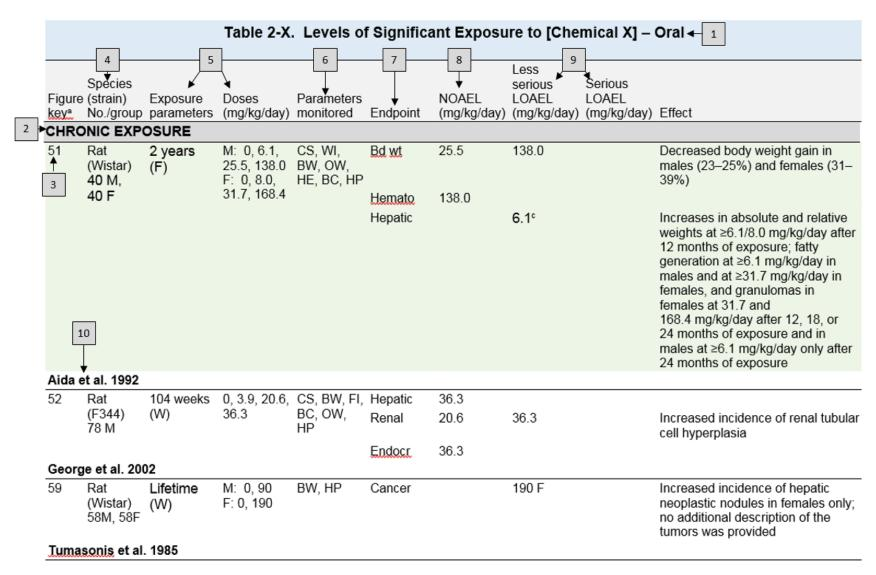
See Sample LSE Figure (page C-6)

LSE figures graphically illustrate the data presented in the corresponding LSE tables. Figures help the reader quickly compare health effects according to exposure concentrations for particular exposure periods.

(13) <u>Exposure period</u>. The same exposure periods appear as in the LSE table. In this example, health effects observed within the chronic exposure period are illustrated.

- (14) <u>Endpoint</u>. These are the categories of health effects for which reliable quantitative data exist. The same health effect endpoints appear in the LSE table.
- (15) <u>Levels of exposure</u>. Concentrations or doses for each health effect in the LSE tables are graphically displayed in the LSE figures. Exposure concentration or dose is measured on the log scale "y" axis. Inhalation exposure is reported in mg/m³ or ppm and oral exposure is reported in mg/kg/day.
- (16) <u>LOAEL</u>. In this example, the half-shaded circle that is designated 51R identifies a LOAEL critical endpoint in the rat upon which a chronic oral exposure MRL is based. The key number 51 corresponds to the entry in the LSE table. The dashed descending arrow indicates the extrapolation from the exposure level of 6.1 mg/kg/day (see entry 51 in the sample LSE table) to the MRL of 0.008 mg/kg/day (see footnote "c" in the sample LSE table).
- (17) <u>CEL</u>. Key number 59R is one of studies for which CELs were derived. The diamond symbol refers to a CEL for the test species (rat). The number 59 corresponds to the entry in the LSE table.
- (18) <u>Key to LSE figure</u>. The key provides the abbreviations and symbols used in the figure.

APPENDIX C



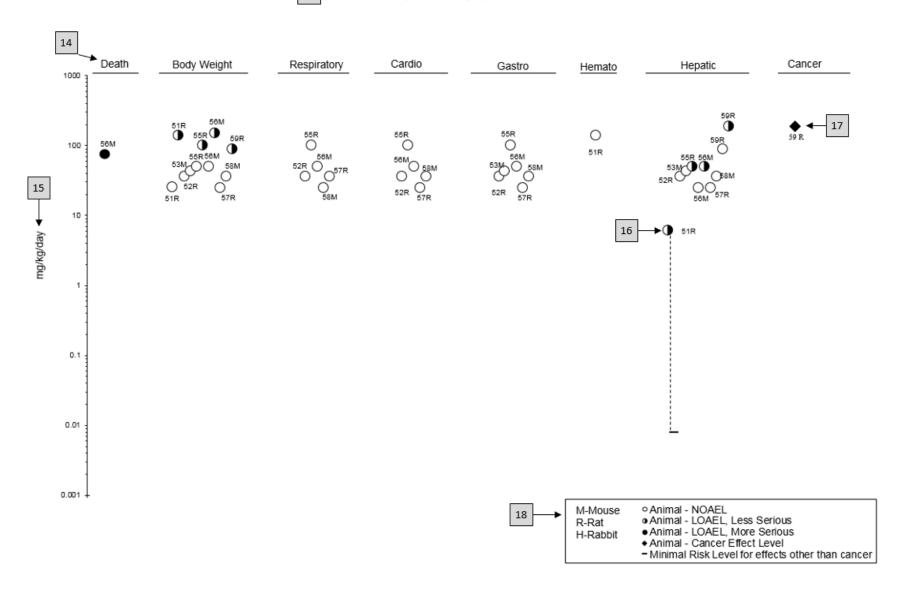
aThe number corresponds to entries in Figure 2-x.

¹¹ bused to derive an acute-duration oral minimal risk level (MRL) of 0.1 mg/kg/day based on the BMDLos of 10 mg/kg/day and an uncertainty factor of 100 (10 for extrapolation from animals to humans and 10 for human variability).

^{*}Used to derive a chronic-duration oral MRL of 0.008 mg/kg/day based on the BMDL₁₀ of 0.78 mg/kg/day and an uncertainty factor of 100 (10 for extrapolation from animals to humans and 10 for human variability).

Figure 2-X. Levels of Significant Exposure to [Chemical X] - Oral

13 → Chronic (≥365 days)



SILICA D-1

APPENDIX D. QUICK REFERENCE FOR HEALTH CARE PROVIDERS

Toxicological Profiles are a unique compilation of toxicological information on a given hazardous substance. Each profile reflects a comprehensive and extensive evaluation, summary, and interpretation of available toxicologic and epidemiologic information on a substance. Health care providers treating patients potentially exposed to hazardous substances may find the following information helpful for fast answers to often-asked questions.

Primary Chapters/Sections of Interest

Chapter 1: Relevance to Public Health: The Relevance to Public Health Section provides an overview of exposure and health effects and evaluates, interprets, and assesses the significance of toxicity data to human health. A table listing minimal risk levels (MRLs) is also included in this chapter.

Chapter 2: Health Effects: Specific health effects identified in both human and animal studies are reported by type of health effect (e.g., death, hepatic, renal, immune, reproductive), route of exposure (e.g., inhalation, oral, dermal), and length of exposure (e.g., acute, intermediate, and chronic).

NOTE: Not all health effects reported in this section are necessarily observed in the clinical setting.

Pediatrics:

Section 3.2 Children and Other Populations that are Unusually Susceptible Section 3.3 Biomarkers of Exposure and Effect

ATSDR Information Center

Phone: 1-800-CDC-INFO (800-232-4636) or 1-888-232-6348 (TTY)

Internet: http://www.atsdr.cdc.gov

The following additional materials are available online:

Case Studies in Environmental Medicine are self-instructional publications designed to increase primary health care providers' knowledge of a hazardous substance in the environment and to aid in the evaluation of potentially exposed patients (see https://www.atsdr.cdc.gov/csem/csem.html).

Managing Hazardous Materials Incidents is a three-volume set of recommendations for on-scene (prehospital) and hospital medical management of patients exposed during a hazardous materials incident (see https://www.atsdr.cdc.gov/MHMI/index.asp). Volumes I and II are planning guides to assist first responders and hospital emergency department personnel in planning for incidents that involve hazardous materials. Volume III—Medical Management Guidelines for Acute Chemical Exposures—is a guide for health care professionals treating patients exposed to hazardous materials.

Fact Sheets ($ToxFAQs^{TM}$) provide answers to frequently asked questions about toxic substances (see https://www.atsdr.cdc.gov/toxfaqs/Index.asp).

Other Agencies and Organizations

- The National Center for Environmental Health (NCEH) focuses on preventing or controlling disease, injury, and disability related to the interactions between people and their environment outside the workplace. Contact: NCEH, Mailstop F-29, 4770 Buford Highway, NE, Atlanta, GA 30341-3724 Phone: 770-488-7000 FAX: 770-488-7015 Web Page: https://www.cdc.gov/nceh/.
- The National Institute for Occupational Safety and Health (NIOSH) conducts research on occupational diseases and injuries, responds to requests for assistance by investigating problems of health and safety in the workplace, recommends standards to the Occupational Safety and Health Administration (OSHA) and the Mine Safety and Health Administration (MSHA), and trains professionals in occupational safety and health. Contact: NIOSH, 395 E Street, S.W., Suite 9200, Patriots Plaza Building, Washington, DC 20201 Phone: 202-245-0625 or 1-800-CDC-INFO (800-232-4636) Web Page: https://www.cdc.gov/niosh/.
- The National Institute of Environmental Health Sciences (NIEHS) is the principal federal agency for biomedical research on the effects of chemical, physical, and biologic environmental agents on human health and well-being. Contact: NIEHS, PO Box 12233, 104 T.W. Alexander Drive, Research Triangle Park, NC 27709 Phone: 919-541-3212 Web Page: https://www.niehs.nih.gov/.

Clinical Resources (Publicly Available Information)

- The Association of Occupational and Environmental Clinics (AOEC) has developed a network of clinics in the United States to provide expertise in occupational and environmental issues. Contact:

 AOEC, 1010 Vermont Avenue, NW, #513, Washington, DC 20005 Phone: 202-347-4976

 FAX: 202-347-4950 e-mail: AOEC@AOEC.ORG Web Page: http://www.aoec.org/.
- The American College of Occupational and Environmental Medicine (ACOEM) is an association of physicians and other health care providers specializing in the field of occupational and environmental medicine. Contact: ACOEM, 25 Northwest Point Boulevard, Suite 700, Elk Grove Village, IL 60007-1030 Phone: 847-818-1800 FAX: 847-818-9266 Web Page: http://www.acoem.org/.
- The American College of Medical Toxicology (ACMT) is a nonprofit association of physicians with recognized expertise in medical toxicology. Contact: ACMT, 10645 North Tatum Boulevard, Suite 200-111, Phoenix AZ 85028 Phone: 844-226-8333 FAX: 844-226-8333 Web Page: http://www.acmt.net.
- The Pediatric Environmental Health Specialty Units (PEHSUs) is an interconnected system of specialists who respond to questions from public health professionals, clinicians, policy makers, and the public about the impact of environmental factors on the health of children and reproductive-aged adults. Contact information for regional centers can be found at http://pehsu.net/findhelp.html.
- The American Association of Poison Control Centers (AAPCC) provide support on the prevention and treatment of poison exposures. Contact: AAPCC, 515 King Street, Suite 510, Alexandria VA 22314 Phone: 701-894-1858 Poison Help Line: 1-800-222-1222 Web Page: http://www.aapcc.org/.

SILICA E-1

APPENDIX E. GLOSSARY

Absorption—The process by which a substance crosses biological membranes and enters systemic circulation. Absorption can also refer to the taking up of liquids by solids, or of gases by solids or liquids.

Acute Exposure—Exposure to a chemical for a duration of \leq 14 days, as specified in the Toxicological Profiles.

Adsorption—The adhesion in an extremely thin layer of molecules (as of gases, solutes, or liquids) to the surfaces of solid bodies or liquids with which they are in contact.

Adsorption Coefficient (K_{oc})—The ratio of the amount of a chemical adsorbed per unit weight of organic carbon in the soil or sediment to the concentration of the chemical in solution at equilibrium.

Adsorption Ratio (**Kd**)—The amount of a chemical adsorbed by sediment or soil (i.e., the solid phase) divided by the amount of chemical in the solution phase, which is in equilibrium with the solid phase, at a fixed solid/solution ratio. It is generally expressed in micrograms of chemical sorbed per gram of soil or sediment.

Benchmark Dose (BMD) or Benchmark Concentration (BMC)—is the dose/concentration corresponding to a specific response level estimate using a statistical dose-response model applied to either experimental toxicology or epidemiology data. For example, a BMD₁₀ would be the dose corresponding to a 10% benchmark response (BMR). The BMD is determined by modeling the dose-response curve in the region of the dose-response relationship where biologically observable data are feasible. The BMDL or BMCL is the 95% lower confidence limit on the BMD or BMC.

Bioconcentration Factor (BCF)—The quotient of the concentration of a chemical in aquatic organisms at a specific time or during a discrete time period of exposure divided by the concentration in the surrounding water at the same time or during the same period.

Biomarkers—Indicators signaling events in biologic systems or samples, typically classified as markers of exposure, effect, and susceptibility.

Cancer Effect Level (CEL)—The lowest dose of a chemical in a study, or group of studies, that produces significant increases in the incidence of cancer (or tumors) between the exposed population and its appropriate control.

Carcinogen—A chemical capable of inducing cancer.

Case-Control Study—A type of epidemiological study that examines the relationship between a particular outcome (disease or condition) and a variety of potential causative agents (such as toxic chemicals). In a case-control study, a group of people with a specified and well-defined outcome is identified and compared to a similar group of people without the outcome.

Case Report—A report that describes a single individual with a particular disease or exposure. These reports may suggest some potential topics for scientific research, but are not actual research studies.

Case Series—Reports that describe the experience of a small number of individuals with the same disease or exposure. These reports may suggest potential topics for scientific research, but are not actual research studies.

Ceiling Value—A concentration that must not be exceeded.

Chronic Exposure—Exposure to a chemical for \geq 365 days, as specified in the Toxicological Profiles.

Clastogen—A substance that causes breaks in chromosomes resulting in addition, deletion, or rearrangement of parts of the chromosome.

Cohort Study—A type of epidemiological study of a specific group or groups of people who have had a common insult (e.g., exposure to an agent suspected of causing disease or a common disease) and are followed forward from exposure to outcome, and who are disease-free at start of follow-up. Often, at least one exposed group is compared to one unexposed group, while in other cohorts, exposure is a continuous variable and analyses are directed towards analyzing an exposure-response coefficient.

Cross-sectional Study—A type of epidemiological study of a group or groups of people that examines the relationship between exposure and outcome to a chemical or to chemicals at a specific point in time.

Data Needs—Substance-specific informational needs that, if met, would reduce the uncertainties of human health risk assessment.

Developmental Toxicity—The occurrence of adverse effects on the developing organism that may result from exposure to a chemical prior to conception (either parent), during prenatal development, or postnatally to the time of sexual maturation. Adverse developmental effects may be detected at any point in the life span of the organism.

Dose-Response Relationship—The quantitative relationship between the amount of exposure to a toxicant and the incidence of the response or amount of the response.

Embryotoxicity and Fetotoxicity—Any toxic effect on the conceptus as a result of prenatal exposure to a chemical; the distinguishing feature between the two terms is the stage of development during which the effect occurs. Effects include malformations and variations, altered growth, and *in utero* death.

Epidemiology—The investigation of factors that determine the frequency and distribution of disease or other health-related conditions within a defined human population during a specified period.

Excretion—The process by which metabolic waste products are removed from the body.

Genotoxicity—A specific adverse effect on the genome of living cells that, upon the duplication of affected cells, can be expressed as a mutagenic, clastogenic, or carcinogenic event because of specific alteration of the molecular structure of the genome.

Half-life—A measure of rate for the time required to eliminate one-half of a quantity of a chemical from the body or environmental media.

Health Advisory—An estimate of acceptable drinking water levels for a chemical substance derived by EPA and based on health effects information. A health advisory is not a legally enforceable federal standard, but serves as technical guidance to assist federal, state, and local officials.

Immediately Dangerous to Life or Health (IDLH)—A condition that poses a threat of life or health, or conditions that pose an immediate threat of severe exposure to contaminants that are likely to have adverse cumulative or delayed effects on health.

Immunotoxicity—Adverse effect on the functioning of the immune system that may result from exposure to chemical substances.

Incidence—The ratio of new cases of individuals in a population who develop a specified condition to the total number of individuals in that population who could have developed that condition in a specified time period.

Intermediate Exposure—Exposure to a chemical for a duration of 15–364 days, as specified in the Toxicological Profiles.

In Vitro—Isolated from the living organism and artificially maintained, as in a test tube.

In Vivo—Occurring within the living organism.

Lethal Concentration_(LO) (LC_{LO})—The lowest concentration of a chemical in air that has been reported to have caused death in humans or animals.

Lethal Concentration₍₅₀₎ (LC_{50})—A calculated concentration of a chemical in air to which exposure for a specific length of time is expected to cause death in 50% of a defined experimental animal population.

Lethal Dose_(LO) (**LD**_{Lo})—The lowest dose of a chemical introduced by a route other than inhalation that has been reported to have caused death in humans or animals.

Lethal Dose $_{(50)}$ (**LD** $_{50}$)—The dose of a chemical that has been calculated to cause death in 50% of a defined experimental animal population.

Lethal Time $_{(50)}$ (LT₅₀)—A calculated period of time within which a specific concentration of a chemical is expected to cause death in 50% of a defined experimental animal population.

Lowest-Observed-Adverse-Effect Level (LOAEL)—The lowest exposure level of chemical in a study, or group of studies, that produces statistically or biologically significant increases in frequency or severity of adverse effects between the exposed population and its appropriate control.

Lymphoreticular Effects—Represent morphological effects involving lymphatic tissues such as the lymph nodes, spleen, and thymus.

Malformations—Permanent structural changes that may adversely affect survival, development, or function.

Metabolism—Process in which chemical substances are biotransformed in the body that could result in less toxic and/or readily excreted compounds or produce a biologically active intermediate.

Minimal Risk Level (MRL)—An estimate of daily human exposure to a hazardous substance that is likely to be without an appreciable risk of adverse noncancer health effects over a specified route and duration of exposure.

Modifying Factor (**MF**)—A value (greater than zero) that is applied to the derivation of a Minimal Risk Level (MRL) to reflect additional concerns about the database that are not covered by the uncertainty factors. The default value for a MF is 1.

Morbidity—The state of being diseased; the morbidity rate is the incidence or prevalence of a disease in a specific population.

Mortality—Death; the mortality rate is a measure of the number of deaths in a population during a specified interval of time.

Mutagen—A substance that causes mutations, which are changes in the DNA sequence of a cell's DNA. Mutations can lead to birth defects, miscarriages, or cancer.

Necropsy—The gross examination of the organs and tissues of a dead body to determine the cause of death or pathological conditions.

Neurotoxicity—The occurrence of adverse effects on the nervous system following exposure to a hazardous substance.

No-Observed-Adverse-Effect Level (NOAEL)—The dose of a chemical at which there were no statistically or biologically significant increases in frequency or severity of adverse effects seen between the exposed population and its appropriate control. Although effects may be produced at this dose, they are not considered to be adverse.

Octanol-Water Partition Coefficient (K_{ow}) —The equilibrium ratio of the concentrations of a chemical in n-octanol and water, in dilute solution.

Odds Ratio (**OR**)—A means of measuring the association between an exposure (such as toxic substances and a disease or condition) that represents the best estimate of relative risk (risk as a ratio of the incidence among subjects exposed to a particular risk factor divided by the incidence among subjects who were not exposed to the risk factor). An odds ratio that is greater than 1 is considered to indicate greater risk of disease in the exposed group compared to the unexposed group.

Permissible Exposure Limit (PEL)—An Occupational Safety and Health Administration (OSHA) regulatory limit on the amount or concentration of a substance not to be exceeded in workplace air averaged over any 8-hour work shift of a 40-hour workweek.

Pesticide—General classification of chemicals specifically developed and produced for use in the control of agricultural and public health pests (insects or other organisms harmful to cultivated plants or animals).

Pharmacokinetics—The dynamic behavior of a material in the body, used to predict the fate (disposition) of an exogenous substance in an organism. Utilizing computational techniques, it provides the means of studying the absorption, distribution, metabolism, and excretion of chemicals by the body.

Pharmacokinetic Model—A set of equations that can be used to describe the time course of a parent chemical or metabolite in an animal system. There are two types of pharmacokinetic models: data-based and physiologically-based. A data-based model divides the animal system into a series of compartments, which, in general, do not represent real, identifiable anatomic regions of the body, whereas the physiologically-based model compartments represent real anatomic regions of the body.

Physiologically Based Pharmacodynamic (PBPD) Model—A type of physiologically based dose-response model that quantitatively describes the relationship between target tissue dose and toxic endpoints. These models advance the importance of physiologically based models in that they clearly describe the biological effect (response) produced by the system following exposure to an exogenous substance.

Physiologically Based Pharmacokinetic (PBPK) Model—A type of physiologically based dose-response model that is comprised of a series of compartments representing organs or tissue groups with realistic weights and blood flows. These models require a variety of physiological information, including tissue volumes, blood flow rates to tissues, cardiac output, alveolar ventilation rates, and possibly membrane permeabilities. The models also utilize biochemical information, such as blood:air partition coefficients, and metabolic parameters. PBPK models are also called biologically based tissue dosimetry models.

Prevalence—The number of cases of a disease or condition in a population at one point in time.

Prospective Study—A type of cohort study in which a group is followed over time and the pertinent observations are made on events occurring after the start of the study.

Recommended Exposure Limit (REL)—A National Institute for Occupational Safety and Health (NIOSH) time-weighted average (TWA) concentration for up to a 10-hour workday during a 40-hour workweek.

Reference Concentration (RfC)—An estimate (with uncertainty spanning perhaps an order of magnitude) of a continuous inhalation exposure to the human population (including sensitive subgroups) that is likely to be without an appreciable risk of deleterious noncancer health effects during a lifetime. The inhalation RfC is expressed in units of mg/m³ or ppm.

Reference Dose (RfD)—An estimate (with uncertainty spanning perhaps an order of magnitude) of the daily oral exposure of the human population to a potential hazard that is likely to be without risk of deleterious noncancer health effects during a lifetime. The oral RfD is expressed in units of mg/kg/day.

Reportable Quantity (RQ)—The quantity of a hazardous substance that is considered reportable under the Comprehensive Environmental Response, Compensation, and Liability Act (CERCLA). RQs are (1) ≥1 pound or (2) for selected substances, an amount established by regulation either under CERCLA or under Section 311 of the Clean Water Act. Quantities are measured over a 24-hour period.

Reproductive Toxicity—The occurrence of adverse effects on the reproductive system that may result from exposure to a hazardous substance. The toxicity may be directed to the reproductive organs and/or the related endocrine system. The manifestation of such toxicity may be noted as alterations in sexual behavior, fertility, pregnancy outcomes, or modifications in other functions that are dependent on the integrity of this system.

Retrospective Study—A type of cohort study based on a group of persons known to have been exposed at some time in the past. Data are collected from routinely recorded events, up to the time the study is undertaken. Retrospective studies are limited to causal factors that can be ascertained from existing records and/or examining survivors of the cohort.

Risk—The possibility or chance that some adverse effect will result from a given exposure to a hazardous substance.

Risk Factor—An aspect of personal behavior or lifestyle, an environmental exposure, existing health condition, or an inborn or inherited characteristic that is associated with an increased occurrence of disease or other health-related event or condition.

Risk Ratio/Relative Risk—The ratio of the risk among persons with specific risk factors compared to the risk among persons without risk factors. A risk ratio that is greater than 1 indicates greater risk of disease in the exposed group compared to the unexposed group.

Short-Term Exposure Limit (STEL)—A STEL is a 15-minute TWA exposure that should not be exceeded at any time during a workday.

Standardized Mortality Ratio (SMR)—A ratio of the observed number of deaths and the expected number of deaths in a specific standard population.

Target Organ Toxicity—This term covers a broad range of adverse effects on target organs or physiological systems (e.g., renal, cardiovascular) extending from those arising through a single limited exposure to those assumed over a lifetime of exposure to a chemical.

Teratogen—A chemical that causes structural defects that affect the development of an organism.

Threshold Limit Value (TLV)—An American Conference of Governmental Industrial Hygienists (ACGIH) concentration of a substance to which it is believed that nearly all workers may be repeatedly exposed, day after day, for a working lifetime without adverse effect. The TLV may be expressed as a Time-Weighted Average (TLV-TWA), as a Short-Term Exposure Limit (TLV-STEL), or as a ceiling limit (TLV-C).

Time-Weighted Average (TWA)—An average exposure within a given time period.

Toxicokinetic—The absorption, distribution, metabolism, and elimination of toxic compounds in the living organism.

Toxics Release Inventory (TRI)—The TRI is an EPA program that tracks toxic chemical releases and pollution prevention activities reported by industrial and federal facilities.

Uncertainty Factor (UF)—A factor used in operationally deriving the Minimal Risk Level (MRL), Reference Dose (RfD), or Reference Concentration (RfC) from experimental data. UFs are intended to account for (1) the variation in sensitivity among the members of the human population, (2) the uncertainty in extrapolating animal data to the case of human, (3) the uncertainty in extrapolating from data obtained in a study that is of less than lifetime exposure, and (4) the uncertainty in using lowest-observed-adverse-effect level (LOAEL) data rather than no-observed-adverse-effect level (NOAEL) data. A default for each individual UF is 10; if complete certainty in data exists, a value of 1 can be used; however, a reduced UF of 3 may be used on a case-by-case basis (3 being the approximate logarithmic average of 10 and 1).

Xenobiotic—Any substance that is foreign to the biological system.

SILICA F-1

APPENDIX F. ACRONYMS, ABBREVIATIONS, AND SYMBOLS

AAPCC American Association of Poison Control Centers

ACGIH American Conference of Governmental Industrial Hygienists
ACOEM American College of Occupational and Environmental Medicine

ACMT American College of Medical Toxicology

ADI acceptable daily intake

ADME absorption, distribution, metabolism, and excretion

AEGL Acute Exposure Guideline Level AIC Akaike's information criterion

AIHA American Industrial Hygiene Association

ALT alanine aminotransferase

AOEC Association of Occupational and Environmental Clinics

AP alkaline phosphatase AST aspartate aminotransferase

atm atmosphere

ATSDR Agency for Toxic Substances and Disease Registry

AWQC Ambient Water Quality Criteria

BCF bioconcentration factor

BMD/C benchmark dose or benchmark concentration

BMD_X dose that produces a X% change in response rate of an adverse effect

BMDL_X 95% lower confidence limit on the BMD_X

BMDS Benchmark Dose Software
BMR benchmark response
BUN blood urea nitrogen
C centigrade
CAA Clean Air Act

CAS Chemical Abstract Services

CDC Centers for Disease Control and Prevention

CEL cancer effect level

CERCLA Comprehensive Environmental Response, Compensation, and Liability Act

CFR Code of Federal Regulations

Ci curie

CI confidence interval

cm centimeter

CPSC Consumer Products Safety Commission

CWA Clean Water Act
DNA deoxyribonucleic acid
DOD Department of Defense
DOE Department of Energy
DWEL drinking water exposure level

EAFUS Everything Added to Food in the United States

ECG/EKG electrocardiogram
EEG electroencephalogram

EPA Environmental Protection Agency
ERPG emergency response planning guidelines

F Fahrenheit

F1 first-filial generation

FDA Food and Drug Administration

FIFRA Federal Insecticide, Fungicide, and Rodenticide Act

FR Federal Register

SILICA F-2 APPENDIX F

FSH follicle stimulating hormone

g gram

GC gas chromatography
gd gestational day
GGT γ-glutamyl transferase
GRAS generally recognized as safe
HEC human equivalent concentration

HED human equivalent dose

HHS Department of Health and Human Services HPLC high-performance liquid chromatography

HSDB Hazardous Substance Data Bank

IARC International Agency for Research on Cancer IDLH immediately dangerous to life and health IRIS Integrated Risk Information System

Kd adsorption ratio kg kilogram

kilokilogram; 1 kilokilogram is equivalent to 1,000 kilograms and 1 metric ton

 K_{oc} organic carbon partition coefficient K_{ow} octanol-water partition coefficient

L liter

 $\begin{array}{lll} LC & liquid \ chromatography \\ LC_{50} & lethal \ concentration, 50\% \ kill \\ LC_{Lo} & lethal \ concentration, low \\ LD_{50} & lethal \ dose, 50\% \ kill \\ LD_{Lo} & lethal \ dose, low \\ \end{array}$

LD_{Lo} lethal dose, low
LDH lactic dehydrogenase
LH luteinizing hormone

LOAEL lowest-observed-adverse-effect level LSE Level of Significant Exposure

LT₅₀ lethal time, 50% kill

m meter mCi millicurie

MCL maximum contaminant level MCLG maximum contaminant level goal

MF modifying factor mg milligram mL milliliter mm millimeter

mmHg millimeters of mercury

mmol millimole

MRL Minimal Risk Level MS mass spectrometry

MSHA Mine Safety and Health Administration

Mt metric ton

NAAQS National Ambient Air Quality Standard

NAS National Academy of Science

NCEH National Center for Environmental Health

ND not detected ng nanogram

NHANES National Health and Nutrition Examination Survey NIEHS National Institute of Environmental Health Sciences

SILICA F-3 APPENDIX F

NIOSH National Institute for Occupational Safety and Health

NLM National Library of Medicine

nm nanometer nmol nanomole

NOAEL no-observed-adverse-effect level

NPL National Priorities List

NR not reported

NRC National Research Council

NS not specified

NTP National Toxicology Program

OR odds ratio

OSHA Occupational Safety and Health Administration

PAC Protective Action Criteria

PAH polycyclic aromatic hydrocarbon

PBPD physiologically based pharmacodynamic PBPK physiologically based pharmacokinetic

PEHSU Pediatric Environmental Health Specialty Unit

PEL permissible exposure limit

PEL-C permissible exposure limit-ceiling value

pg picogram
PND postnatal day
POD point of departure
ppb parts per billion

ppbv parts per billion by volume

ppm parts per million ppt parts per trillion

REL recommended exposure level/limit

REL-C recommended exposure level-ceiling value

RfC reference concentration

RfD reference dose RNA ribonucleic acid

SARA Superfund Amendments and Reauthorization Act

SCE sister chromatid exchange

SD standard deviation SE standard error

SGOT serum glutamic oxaloacetic transaminase (same as aspartate aminotransferase or AST)
SGPT serum glutamic pyruvic transaminase (same as alanine aminotransferase or ALT)

SIC standard industrial classification
SMR standardized mortality ratio
sRBC sheep red blood cell

STEL short term exposure limit TLV threshold limit value

TLV-C threshold limit value-ceiling value

TRI Toxics Release Inventory
TSCA Toxic Substances Control Act

TWA time-weighted average UF uncertainty factor U.S. United States

USDA United States Department of Agriculture

USGS United States Geological Survey
USNRC U.S. Nuclear Regulatory Commission

SILICA F-4

APPENDIX F

1100	1 . 1		1
VOC	VOISTILE	Organic	compound
V OC	Voiatiic	organic	compound

WBC white blood cell

WHO World Health Organization

> greater than

 \geq greater than or equal to

= equal to < less than

 \leq less than or equal to

 q_1^* cancer slope factor

negativepositive

(+) weakly positive result(-) weakly negative result